PENDLE WASHROOM PANELS

THE BOX PACKED WASHROOM PANEL SYSTEM









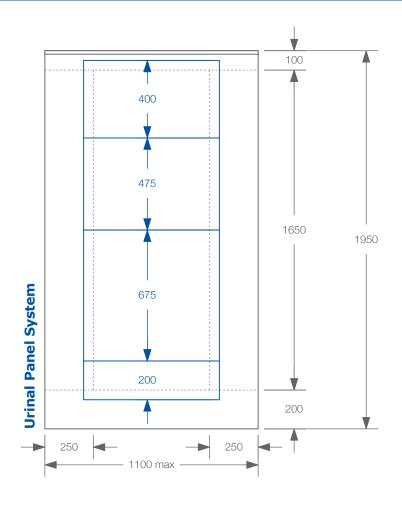


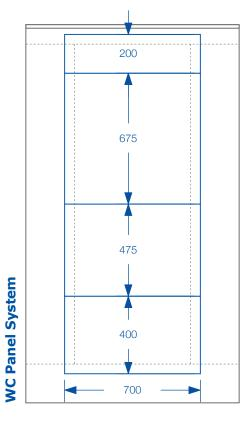
- Simple to specify
 x1 complete Panel System per box
- Easy to install
 Adjustable on site
- Quick delivery
 Usually dispatched within 48hrs
- FSC panels*
 Sourced from responsibly managed forests

Tel: 01924 457600 Fax: 01924 437600 Web: www.washroomcubicles.co.uk

The Pendle washroom panel system has been developed for both Urinal and WC panel configurations. With an overall height to match a Pendle Toilet Cubicle, this box packed panel system can be cut-to-size on site to fit various cubicle widths up to a max. of 1100mm.

For a complete finish each panel pack is supplied with a 1100mm (w) x 300mm (d) lid.



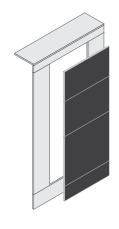


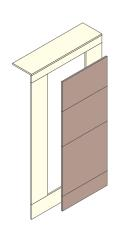
NOTE: Timber frame supplied by other. Pendle panels are NOT suitable for shower areas.

Colour Options

Grey option available as standard.

Cream and Woodgrain options are available with extended lead times.







© 2011 Cubicle Centre Ltd

Pendle is a UK registered trademark of Cubicle Centre Ltd - a leading manufacturer of washroom panel products in the UK. Website: www.washroomcubicles.co.uk

 $\ensuremath{^{*}\text{FSC}}$ panels - FSC certified product sold on request only.



Also available from the Pendle range...



www.pendletoiletcubicles.co.uk